

# QUALITY SINCE 1840<sup>TM</sup>

Bunn-O-Matic Corporation® can trace its foundation to 1840 when Jacob Bunn opened his grocery store in a developing Springfield, IL USA, and a young Abe Lincoln was one of his first customers.

That venture grew into Bunn Capitol Wholesale Grocery Company and was later managed by George R. Bunn who founded a beverage equipment division in the late 1950s. Bunn-O-Matic Corporation

was officially incorporated as a separate entity in 1963, and since that time has been at the forefront of

The company remains privately-held and family-owned through five generations of Bunn family entrepreneurship. It has evolved from a foodservice and coffee focus to include a long list of equipment innovations in all dispensed beverage categories. Now often referred to simply as

"BUNN," the company has become a global partner you can count on for profitability, reliability and

dispensed beverage equipment manufacturers.

support wherever customers are served.

### TABLE OF CONTENTS

### **BREWED BEVERAGES**

	COFFEE	5
	Infusion Series® Brewers	5
	Soft Heat Brewers	7
	TF Brewers	9
	Thermal Brewers	11
	Decanter Brewers	15
	Pourover Brewers	17
	High Volume <i>Brewers</i>	20
	GRINDERS	23
	BEAN-TO-CUP	30
	COFFEE & TEA COMBOS	33
DISPENSED BEVERAGES		
	COLD COFFEE	36
	HOT CHOCOLATE/CAPPUCCINO	40
	HOT WATER	42
	FROZEN GRANITA/SLUSHY	46
ACCESSORIES/EXTRAS		
	SERVING & HOLDING	49
	PAPER FILTERS	58
	ACCESSORIES	60
	CLEAN CONTACT SOLUTIONS	64
	VirtualTOUCH™	65

# DID YOU KNOW THAT WE HAVE LOCATIONS AROUND THE WORLD TO SERVE YOU?



CANADA - AURORA, ONTARIO • MEXICO - MEXICO CITY • BRAZIL - SÃO PAULO UNITED KINGDOM - BIRMINGHAM • CHINA - SHANGHAI • CHINA - SHENZHEN

### **AGENCY SYMBOLS**













China Compulsory
Certification



Electrical Testing Labs Sanitation



**Electrical Testing** Labs Safety



### **ELECTRICAL PLUGS**











NEMA-5-15P



### Infusion Series® Platinum Edition®

The Infusion Series Platinum Edition line of brewing equipment is equipped with an intuitive touch screen, providing an enhanced user experience when operating and programming the brewers

### ICB and ICB Twin

Intuitive 10.9cm touchscreen with user interface provides an enhanced experience when operating and programming the brewers

The Infusion Series® Platinum Edition relies on the powerful duo of the Peak Extraction Sprayhead and SmartWAVE® technology to further enhance the uniformity of extraction and resistance to limescale buildup.

USB port for easy programming

Digital readout displays in English, Spanish, or French ---for easier programming and control

Electronic funnel lock prevents removal of each brew funnel until drip-through is complete

ICBA PE is compatible with new TF 3.8-Liter Baseless ThermoFresh® Servers, all previous generations of TF 3.8-Liter Baseless TF Servers, and Airpots

ICB TF 54200.0500 is compatible with new TF 1.5-gallon ThermoFresh® Servers (with Base), all previous generations of TF 1.5-gallon TF Servers (with Base), Titan® 1.5-gallon servers, and Airpots

ICB Twin TF 54300.0500 is compatible with new TF 1.5-gallon ThermoFresh® Servers (with Base), all previous generations of TF 1.5-gallon TF Servers (with Base), Titan® 1.5-gallon servers, and Airpots











		DESCR	IPTION				CAPACITY			ELECTRICAL	_			AGENCY
Product #	Model	Finish	Funnel Type	Height :	imensio x Width entimete	x Depth	236mL cups/hr*	Volts	Amps	Watts	Hertz	Phase	Plug	Listing
53300.0500	ICBA PE	STAINLESS	BLACK/SMART	68.10	25.40	56.13	141	220-240	11.0-12.0	2400-2900	50-60	1	EURO	C€
53300.0501	ICBA PE CE	STAINLESS	STAINLESS/ SMART	68.10	25.40	56.13	141	200-240	27.7	2400-2900	50-60	1	UK	
54200.0500	ICB TWIN TF 1.5 PE	STAINLESS	STAINLESS/ SMART	86.4	57.4	59.2	82 136 181	200	27.8	5550	50-/60	1		
54300.0500	ICB TF 1.5 PE	STAINLESS	STAINLESS/ SMART	86.4	30.7	60.5	150	200	16.2	3240	50-60	1		



Single/Dual Filter Pack 20138.1000

Inlet Hose Assembly 32865.1002





**Legs** 00511.0000



# Infusion Series® Standard Edition

The Infusion Series coffee and tea equipment platform provides Best Result In The Cup™ performance with the proven industry knowledge to deliver the lowest cost of ownership

### **ICBA & ICBB**

Sleek modernized design language on the brewer and servers

The exclusive Peak Extraction® Sprayhead provides improved uniformity of extraction and greater resistance to limescale buildup

Three brew buttons and two batch sizes allow for multiple brewing profiles

Easy Pulse programing automatically adjusts contact time for optimal flavor profile

Compatible with BrewWISE® intelligence





ICB

		DES	CRIPTION				CAPACITY			ELECTRIC	CAL			AGENCY
Product #	Model	Finish	Funnel Type	Height	imension k Width entimete	x Depth	236mL cups/hr*	Volts	Amps	Watts	Hertz	Phase	Plug	Listing
53100.0501	ICBA	STAINLESS	BLACK/SMART	68.10	25.40	55.90	141	220-240	11-12	2400-2900	50-60	1	UK	C€
53100.0502	ICBA	STAINLESS	BLACK/SMART	68.10	25.40	55.90	141	220-240	11-12	2400-2900	50-60	1	EURO	C€
53100.0504	ICBB	STAINLESS	BLACK/SMART	68.10	25.40	55.90	141	200	18	3600	50-60	1		
53100.0505	ICBA	STAINLESS	BLACK/SMART	63.10	25.40	55.90	141	220-240	11-12	2400-2900	50-60	1	KOREA	S
53100.0506	ICBA	STAINLESS	BLACK/SMART	68.10	25.40	55.90	141	220-240	11-12	2400-2900	50-60	1	N/A	
53100 0507	ICBA	STAINI ESS	BLACK/SMART	68 10	25 40	55 90	141	220-240	13 2-14 1	2900-3400	50-60	1	CHINA	

SOLD SEPARATELY



Single/Dual Filter Pack 20138.1000

Inlet Hose Assembly 32865.1002







**Legs** 00511.0000

### Infusion Series® Soft Heat® Edition

BUNN-exclusive Soft Heat technology supplies controlled heat to the brewed coffee within the server whenever it's docked on the brewer, ensuring ideal holding temperatures and optimal flavor for longer periods

### ICB SH AND TWIN SH

Sleek modernized design language on the brewer and servers

Three brew buttons and three batch sizes allow for multiple brewing profiles

Easy Pulse programming automatically adjusts contact time for optimal flavor profile

Wireless Server monitoring on some models allows for remote tracking of coffee freshness on mobile devices

New Infusion Soft Heat® servers [sold separately] are ergonomic, lighter weight, energy efficient and now offer programmable recipe/batch based holding times and temperatures, alerting staff when freshness has expired or server is empty

Compatible with new TF 5.7L ThermoFresh® Servers (without Base), and all previous generations of TF 5.7L TF Servers (without Base)

The exclusive Peak Extraction® Sprayhead provides improved uniformity of extraction and greater resistance to limescale buildup







Infusion Series® Soft Heat® Stainless



Infusion Series® Soft Heat® Stainless

		DESC	RIPTION				CAPACITY			ELECTRICA	<b>AL</b>			AGENCY
Product #	Model	Finish	Funnel Type	Height >	imension Width entimete	x Depth	236mL cups/hr*	Volts	Amps	Watts	Hertz	Phase	Plug	Listing
51100.0500	ICBA SH	STAINLESS	BLACK/SMART	83.3	30.0	59.4	163	220-240	13.2-14.1	2900-3400	50-60	1	EURO	C€
52100.0500	ICB SH PE	STAINLESS	STAINLESS	83.3	30.0	58.9	163	200	13.2-14.1	2900-3400	50-60	1		
53600.0500 I	CB Twin SH PE	STAINLESS	STAINLESS	83.3	55.6	58.4	259	200	27.7	5560	50-60	1		



Single/Dual Filter Pack 20138.1000

Inlet Hose Assembly 32865.1002



# **Soft Heat® Single®**

BUNN-exclusive Soft Heat® technology supplies controlled heat to the brewed coffee within the server whenever it's docked on the brewer, ensuring ideal holding temperatures and optimal flavor for longer periods

Brews 1.9, 3.8 or 5.7L batches

Brews up to 43.2L per hour with three variable batch sizes

Instant power contact with docking station; server can be set to 79.4° – 87.8°C

Metric volume and Celsius temperature settings

BrewWISE® intelligence means compatible grinders and a Smart Funnel® can be programmed one time to manage repeated brewing cycles from start to finish







Single SH DBC

	DESCRIPTION					CAPACITY			ELECTRICA	<b>AL</b>			AGENCY
Product #	Model	Funnel Type	Height	Pimension x Width a entimete	x Depth	236mL cups/hr	Volts	Amps	Watts	Hertz	Phase	Plug	Listing
33600.0006	SINGLE SH DBC	SMART	90.93	23.62	58.67	214	230	19	4400	50-60	1	NO	NSF (E
33600.0012	SINGLE SH DBC	STAINLESS	90.93	23.62	58.67	157	220-240	14.5-15.7	3180-3780	50-60	1	KOREA	K (NSF)

Plumbing: 138-621 kPa. Machines supplied with 1/4" Male flare fitting. All plumbed models that are CE listed feature backflow prevention.



EQHP-10

39000.0004

SOLD SEPARATELY





Inlet Hose Assembly 32865.1002

One Position Drip Tray 26830.0000

# ThermoFresh® Single®

TF brewers use Digital Brewer Control™ with insulated ThermoFresh servers that keep bevarages hot without requiring the energy consumption of traditional warming plates

Three variable batch sizes

SplashGard® funnel and funnel locks help improve safety

BrewWISE® intelligence means compatible grinders and a Smart Funnel® can be programmed one time to manage repeated brewing cycles from start to finish

Stores individual coffee recipes so operator can easily brew many varieties





Single TF DBC Stainless

		DESCRIPTION	ON				CAPACITY			ELECTRICA	<b>AL</b>			AGENCY
Product #	Model	Finish	Funnel Type	Height	imensior x Width : entimete	x Depth	236mL cups/hr**	Volts	Amps	Watts	Hertz	Phase	Plug	Listing
34800.0009	SINGLE TF DBC	BLACK	SMART	90.68	30.73	57.7	140-182	220-240	14.5-15.7	3180-3780	50-60	1	EURO	(€ 💩
34800.0012	SINGLE TF DBC	STAINLESS	SMART	90.68	30.73	57.7	140-182	220-240	14.5-15.7	3180-3780	50-60	1	EURO	(€ &
34800.0033	SINGLE TF DBC	STAINLESS	SMART	90.68	30.73	57.7	140-182	220-240	14.5-15.7	3180-3780	50-60	1	NO	C€
34800.0036	SINGLE TF DBC	STAINLESS	SMART	90.68	30.73	57.7	172	220-240	14.5-15.7	3180-3780	50/60	1	KOREA	

Plumbing: 138-621 kPa. Machines supplied with 3/8" Male flare fitting. All plumbed models that are CE listed feature backflow prevention.



Single/Dual Filter Pack 20138.1000 Inlet Hose Assembly 32865.1002



Servers and Stands

### ThermoFresh® Dual®

TF brewers use Digital Brewer Control™ with insulated ThermoFresh servers that keep bevarages hot without requiring the energy consumption of traditional warming plates

Brews 61.7 to 71.5L of coffee per hour

Three variable batch sizes

BrewWISE® intelligence means compatible grinders and a Smart Funnel® can be programmed one time to manage repeated brewing cycles from start to finish

Stores individual coffee recipes so operator can easily brew many varieties





Dual TF DBC

		DESCRIPT	TION				CAPACITY			ELECTRICAL	L			AGENO
Product #	Model	Finish	Funnel Type	Height 2	imensions « Width x entimeters	Depth	236mL cups/hr*	Volts	Amps	Watts	Hertz	Phase	Plug	Listing
34600.0011	DUAL TF DBC	STAINLESS	SMART	90.68	55.37	60.5	302	220-240	27-29.5	6000-7100	50-60	1	NO	(€ ∠
34600.0020	DUAL TF DBC	STAINLESS	SMART	90.68	55.37	57.4	276 414	230 400	33.5 16	8000 11125	50-60 50-60	1	NO	CE (N

Plumbing: 138-621 kPa. Machines supplied with 3/8" Male flare fitting. All plumbed models that are CE listed feature backflow prevention.



Single/Dual Filter Pack 20138.1000

Inlet Hose Assembly 32865.1002



Servers and Stands

# **SmartWAVE® Thermal**

BUNN exclusive brewing technology that increases turbulence in the funnel for uniformity of extraction

Adjustable low profile design can accommodate a variety of thermal servers and countertop configurations

Analog switches accompanied by red/green LED for programming and brewing status (Ready, Heating, Brewing)

Choice of 3 pulse brew settings to adjust Flavor profile

Energy Saver Mode reduces tank temperature during idle periods

### Specialty

Includes Gourmet C funnel for larger throw weights

Large 17-hole sprayhead maximizes uniformity of extraction



WAVE -S-BF-APS with Airpot



WAVE -S-BF-APS with Gourmet Funnel



WAVE-S-BF-APS with Thermal Carafe on Slide-out Booster Tray

	DE	SCRIPTION		CAPACITY			ELECTI	RICAL			AGENCY
Product #	Model	Funnel Type	Dimensions Height x Width x Depth (Centimeters)	236mL cups/hr*	Volts	Amps	Watts	Hertz	Phase	Plug	Listing
39900.0017	WAVE-S-BF-APS SPECIALITY	GOURMET C	47.47 24.66 43.79	84-90	220-240	8.3-9	1800-2200	50-60	1	EURO	C€

Plumbing: 138-621 kPa. Machines supplied with 1/4" hose thread adapter and fitting. All plumbed models that are CE listed feature backflow prevention.



Regular Filter Pack 20115.0000



SOLD SEPARATELY



Black Plastic Funnel



Gourmet Filter Pack 20157.0001

# **AXIOM®** Thermal Brewers

Medium volume brewing solution featuring Digital Brewer Control™ for precise extraction control

APS Equipment brews directly into 1.9 - 3.0L airpots

Programmable Energy Saver Mode reduces operating cost during idle periods

Cold brew lock-out and automatic warmer time-out ensure high quality, fresh tasting coffee

Front of machine programming simplifies installation

TC equipment brews directly into thermal carafes up to 21.6cm tall







AXIOM-TC

		DESCRIPTION				CAPACITY			ELECTRI	CAL			AGENCY
Product #	Model	Funnel Type	Height	Dimensions x Width x Centimeter	Depth	236mL cups/hr*	Volts	Amps	Watts	Hertz	Phase	Plug	Listing
38700.0037	AXIOM-APS	BLACK PLASTIC	59.94	22.86	46.99	90	220-240	12.5-13.6	2750-3275	50-60	1	EURO	C€
38700.0074	AXIOM-APS	BLACK PLASTIC	59.94	22.86	46.99	90	230	15.7	3600	50-60	1	AUS	
38700.0104	AXIOM-TC	STAINLESS	45.2	22.9	47.0	80	220-240	6.7-7.3	1475-1750	50-60	1	EURO	Œ

Plumbing: 138-621 kPa. Machines supplied with 3/8" Male flare fitting. All plumbed models that are CE listed feature backflow prevention.













Gourmet Filter Packs 20157.0001

# **CW** Airpot

Simple switch controls and flexible server options

### **CWA**

CWA models are pourover only

No facuet

### **CWTFA**

Brew directly into 1.9 to 3.0L airpots

Hot water faucet with pourover backup feature

Digital timer enables users to make cycle adjustments from front panel





CWTFA-APS

	DESCRIPTION	N				CAPACITY			ELECTRI	CAL			AGENCY
Product #	Model	Funnel Type	Height 2	imensio « Width entimete	x Depth	236mL cups/hr	Volts	Amps	Watts	Hertz	Phase	Plug	Listing
					PC	OUROVER - NO I	FAUCET						
23001.0024	CWA-APS	BLACK PLASTIC	61.2	22.9	49.5	84-90	220-240	8.6-9.5	1900-2300	50-60	1	EURO	C€
23001.0074	CWA-APS	BLACK PLASTIC	61.2	22.9	49.5	84-90	220-240	8.6-9.5	1900-2300	50-60	1	UK	NSF. CE
					AU	TOMATIC - WITH	FAUCET						
23001.0021	CWTFA-APS	BLACK PLASTIC	61.2	22.9	54.6	84-90	220-240	8.6-9.5	1900-2300	50-60	1	EURO	NSF. CE

SOLD SEPARATELY

Plumbing: 138-621 kPa. Machines supplied with 1/4" Male flare fitting. All plumbed models that are CE listed feature backflow prevention.



Regular Filter Pack 20115.0000

Inlet Hose Assembly 32865.1001



Gourmet C Funnel 34559.0000



Gourmet Filter Packs 20157.0001



# **Thermal Carafe**

Brew directly into portable insulated servers that keep coffee at optimal temperature profile

Accepts thermal carafe up to 21.6cm

Use in quick-turn environment where high quality coffee is continuously refreshed

Simple switch controls

### **CWA-TC**

Pourover brewer requires no plumbing – completely portable

### **CWTFA-TC**

Hot water faucet and pourover backup feature







	DI	ESCRIPTION				CAPACITY			ELECTRICAL	L			AGENCY
Product #	Model	Funnel Type	Height	Dimensio x Width entimet	x Depth	236mL cups/hr*	Volts	Amps	Watts	Hertz	Phase	Plug	Listing
					POURO	VER - NO FAU	CET						
23001.0105	CWA-TC	BLACK PLASTIC	45.47	22.86	46.99	83	220-240	8.6-9.5	1900-2300	50-60	1	EURO	C€
					AUTOMA	TIC - WITH FA	UCET						
12950.0362	CWTFA-TC	BLACK PLASTIC	45.47	22.86	46.99	83	220-240	8.6-9.5	1900-2300	50-60	1	EURO	C€

SOLD SEPARATELY

Plumbing: 138-621 kPa. Machines supplied with 1/4" Male flare fitting. All plumbed models that are CE listed feature backflow prevention.



Regular Filter Pack 20115.0000





CARAFES

# **AXIOM®** Automatic 3 Warmers

Plumbed, medium volume brewing solution with Digital Brewer Control™ for precise extraction control

Large 5.9L tank provides back-to-back brewing capacity

For high lime areas,  $\mathsf{BrewLOGIC}^{\$}$  technology calculates flow rate and adjusts brew time to maintain consistent brew levels

Coffee extraction, brew level, cold brew lock-out and tank temperature controlled with programmable features

Electronic diagnostics and built-in tank drain simplify maintenance and service

**Energy Saver Mode** 





AXIOM-3

		DESC	RIPTION				CAPACITY			ELECTRICA	L			AGENCY
Product #	Model	Warmers	Funnel Type	Height	Dimension x Width x Centimeter	Depth	236mL cups/hr*	Volts	Amps	Watts	Hertz	Phase	Plug	Listing
38700.0038	AXIOM-3	2 UPPER/ 1 LOWER	STAINLESS	48.01	21.59	54.36	79	220-240	13.2-14.4	2900-3500	50-60	1	EURO	C€
38700.0039	AXIOM-3	2 UPPER/ 1 LOWER	STAINLESS	48.01	21.59	54.36	79	220-240	8.6-9.0	1900-2100	50-60	1	EURO	C€
38700.0004	AXIOM-3	2 UPPER/ 1 LOWER	PLASTIC	48.01	21.59	54.36	79	220-240	8.6-9.0	1900-2100	50-60	1	EURO	C€
38700.0033	AXIOM-3	2 UPPER/ 1 LOWER	PLASTIC	48.01	21.59	54.36	79	220-240	14.2-15.6	3200-3800	50/60	1	CHINA	<b>(W)</b>
38700.0051	AXIOM 1/2 Batch	2 UPPER/ 1 LOWER	STAINLESS	48.01	21.59	54.36	120	200	19	3800	50/60	1	NO	
38700.0055	AXIOM 1/2 Batch	2 UPPER/ 1 LOWER	STAINLESS	48.01	21.59	54.36	58	100	15	1500	50/60	1	NEMA	
38700.0064	AXIOM-3	2 UPPER/	STAINLESS	48.01	21.59	54.36	79	220-240	8.6-9.0	1900-2100	50/60	1	KOREA	

Plumbing: 138-621 kPa. Machines supplied with 1/4" Male flare fitting. All plumbed models that are CE listed feature backflow prevention.







**Decanters** 

# **Automatics with Upper Warmers**

Plumbed, medium volume brewing solution with simple switch controls

### **CWTFA & CWTF35A**

SplashGard® funnel deflects hot liquids away from the hand

Plastic or Gourmet C funnel options

Hot water faucet and pourover backup on all models





CWTF-35A

		DESCRI	PTION				CAPACITY			ELECTRIC	AL			AGENCY
Product #	Model	Warmers	Funnel Type	Height :	oimensio x Width entimete	x Depth	236mL cups/hr*	Volts	Amps	Watts	Hertz	Phase	Plug	Listing
12950.0277	CWTF35A	2 UPPER/ 1 LOWER	PLASTIC	48.01	21.59	45.21	90	220-240	14.5-15.8	3200-3800	50-60	1	EURO	NSF (E

 $Plumbing: 138-621 \ kPa. \ Machines supplied \ with \ 14" \ Male flare fitting. \ All \ plumbed \ models \ that \ are \ CE \ listed feature \ backflow \ prevention.$ 







Decanters

### Pourover Decanter Brewer 1 Warmer - VP17A-1

Ideal simple switch control office coffee brewer that does not require plumbing or special wiring

Space-saving design; under 45.2cm tall

SplashGard® funnel deflects hot liquids away from the hand

Pourover brewer requires no plumbing – completely portable



VP17A-1

		DESCRIPTION	1			CAPACITY			ELECTR	RICAL			AGENCY
Product #	Model	Warmers	Height	Dimension x Width x Centimeter	Depth	236mL cups/hr*	Volts	Amps	Watts	Hertz	Phase	Plug	Listing
13300.0024	VP17A-1	1 LOWER	43.94	21.59	44.96	93	220-240	9-9.9	2000-2375	50-60	1	EURO	C€





# Pourover Decanter Brewer 2 Warmer - VP17A-2

Ideal simple switch control office coffee brewer that does not require plumbing or special wiring

Two separately controlled warmers

SplashGard® funnel deflects hot liquids away from the hand

Pourover brewer requires no plumbing – completely portable



		DESCRIPTION	ĺ			CAPACITY			ELECTRI	CAL			AGENCY
Model	Product #	Warmers	Height	Dimension x Width x Centimeter	Depth	236mL cups/hr*	Volts	Amps	Watts	Hertz	Phase	Plug	Listing
13300.0015	VP17A-2	1 UPPER/ 1 LOWER	48.01	21.59	45.21	104	220-240	9.5-10.4	2100-2500	50-60	1	EURO	C€
13300.0041	VP17A-2	1 UPPER/ 1 LOWER	48.01	21.59	45.21	104	220-240	9.5-10.4	2100-2500	50-60	1	UK	Œ

VP17A-2



Regular Filter Pack 20115.0000



# Pourover Decanter Brewer 3 Warmers - VP17A-3

Ideal simple switch control office coffee brewer that does not require plumbing or special wiring

Three separately controlled warmers

SplashGard® funnel deflects hot liquids away from the hand

Pourover brewer requires no plumbing – completely portable





VP17B-3

		DESCRIPTION				CAPACITY			ELECTR	ICAL			AGENCY
Product #	Model	Warmers	Height	Dimension x Width x Centimeter	Depth	236mL cups/hr*	Volts	Amps	Watts	Hertz	Phase	Plug	Listing
13300.0028	VP17B-3	2 UPPER/ 1 LOWER	48.01	21.59	45.21	57	100	15	1495	50	1	NEMA	



Regular Filter Pack 20115.0000



Decanters

# Titan® Dual®

High volume solution using fresh ground coffee and featuring Digital Brewer Control™

Increased brewing capacity

Coffee extraction controlled with pre-infusion and pulse brew, digital temperature control, and large sprayhead; variable bypass controls coffee strength

BrewMETER® allows for easy programming of pulse routine

Funnel has 0.8kg capacity and paper filter retainers to eliminate fold-over





		DESCRIPTION				CAPACITY			ELECTRICA	<b>AL</b>			AGENCY
Product #	Model	Funnel Type	Height	Dimension x Width x entimeter	Depth	236mL cups/hr	Volts	Amps	Watts	Hertz	Phase	Plug	Listing
39200.0002	TITAN DUAL	STAINLESS	101.65	90.50	55.22	503	400	16	11125	50-60	3	No	(€&
37200.0002	1117 (17 207 )	317 W VEE 33	101.00	70.00	00.22	307-366*	220-240	28-33	6200-8000	50-60	1	140	~~

Plumbing: 138-621 kPa. Machines supplied with 3/8" Male flare fitting. All plumbed models that are CE listed feature backflow prevention.

SOLD SEPARATELY

40114.0000



**Flavor Label** 41745.1000







**5.7L Titan Server** 46300.0000

# **Urns**

Unique urn brewer design ensures low evaporation loss

### **U3 TWIN**

Two spigots



		DESCRIPTION				CAPACITY			ELECTRICA	L			AGENCY
Product #	Model	Funnel Type	Height	Dimension x Width x Centimeter	Depth	236mL cups/hr*	Volts	Amps	Watts	Hertz	Phase	Plug	Listing
20500.0016	U3A	PLASTIC	82.30	87.63	53.34	278	220-240	26.4-28.6	5800-6850	50-60	1	No	C€

U3

Plumbing: 138-621 kPa. Machines supplied with 3/8" Male flare fitting. All plumbed models that are CE listed feature backflow prevention. SOLD SEPARATELY







Drip Tray (U3) 07284.0000

Inlet Hose Assembly 32865.1001





# **G Series VH Grinder**

Users have 340° of grind resolution on the "no-click" selection dial, giving them complete freedom when dialing-in their ideal grind particle size

Available in .45kg, .91kg, and 1.36kg versions, the GVH features hoppers that are sleek, tinted, and incredibly durable

Versatile design allows grinding into bags, cans, and cups and other containers to meet a multitude of customer needs

Fast grinding – one pound (.45kg) in about 30 seconds – maximizes speed of service

340° dial resolution for precise tuning of grind particle size

Ergonomic clamp for holding smaller size bags and containers in place for hands-free operation

Easy to use cleaning lever for complete removal of coffee from grind chamber ensures the customer gets all the coffee ground for them

Precision Rockwell 65C hard burrs provide consistency, grind after grind

Bag switch prevents grinding before bag/container is in place

Four-year warranty on grinding burrs



G۷



GVH-3

H-2			
H-Z			

	ı	DESCRIPTION	l			CAPAC	CITY			ELECTRI	ICAL			AGENCY
Product #	Model	Finish	Height	Dimension: x Width x Centimeter	Depth	Number of Hoppers	Kg per Hopper	Volts	Amps	Watts	Hertz	Phase	Plug	Listing
55600.0201	GVH-2A TURK BURR	STAINLESS	62.50	17.80	40.40	1	.90	220-240	6.5-7.8	990-1080	50-60	1	EURO	C€
55600.0301	GVH-3A	STAINLESS	65.50	17.80	40.40	1	1.36	220-240	6.5-7.8	990-1080	50-60	1	EURO	C€
55600.0304	GVH-3A	STAINLESS	65.50	17.80	40.40	1	1.36	220-240	6.5-7.8	990-1080	50-60	1	UK	(€



GVH Hopper 1lb/.45kg 54329 1000



GVH Hopper 2lb/.91kg 54332 1000



GVH Hopper 3lb/1.4kg 54335.1000

# Multi-Hopper Series Grinder and Storage System

An intuitive, portion-controlled coffee grinding system that handles multiple bean varieties

Portion-controlled for the right amount of coffee every time, with 3 batch sizes per hopper

Convenient front-loading hoppers are easy to clean and store individual coffee grind weight profiles

Choice of black or stainless finish

# BrewWISE® intelligence means the Smart Funnel® manages the grinding and brewing process from start to finish:

Grinder adjusts the grind time for each batch to deliver just the right grind volumes

Grinder communicates coffee batch size and coffee name to the Smart Funnel during grinding process

BrewWISE brewer reads the information in the Smart Funnel, adjusts the recipe, and brews a flavorful batch of coffee

### Rack and Hopper

Store and display coffee varieties and promote fresh ground coffee program

Hoppers with locking lids serve as storage containers when not in the grinder (lock for lids sold separately)



MHGA

DE	SCRIPTION	ı				CAPAC	ITY			ELECTR	ICAL			AGENCY
Product #	Model	Finish	Height	Dimension x Width x Centimeter	Depth	Number of Hoppers	Kg per Hopper	Volts	Amps	Watts	Hertz	Phase	Plug	Listing
35600.0021	MHGA	STAINLESS	73.91	23.77	45.72	2	2.72	220-240	6.5	920	50-60	1	EURO	Œ
35600.0023	MHGA	BLACK	73.91	23.77	45.72	2	2.72	220-240	6.5	920	50-60	1	EURO	(€
35600.0025	MHG	STAINLESS	73.91	23.77	45.72	2	2.72	100	9	900	50	1	NEMA	
35600.0137	MHGA	STAINLESS	73.91	23.77	45.72	2	2.72	220-240	6.5	920	50-60	1	UK	$\epsilon$

SOLD SEPARATELY





4 Position Rack 36760 0001



Hopper/Lid Assembly 36845.0000

Hopper Partition 36053.0000

# Weight Driven Series Grinder

Weight-based, portion-control for the right amount of coffee every time with three batch sizes

Unparalleled grind weight accuracy

Front-loading, removable hopper is easy to clean

BrewWISE® intelligence means the Smart Funnel® manages the grinding and brewing process from start to finish:

Grinder communicates coffee weight to the Smart Funnel during the grinding process

BrewWISE brewer reads the information in the Smart Funnel, adjusts the recipe, and brews a flavorful batch of coffee



G9WD-RH

		DESCRIPTION	ı			CAPAC	:ITY			ELECT	RICAL			AGENCY
Product #	Model	Finish	Height	Dimension x Width x Centimeter	Depth	Number of Hoppers	Kg per Hopper	Volts	Amps	Watts	Hertz	Phase	Plug	Listing
40700.0132	G9WD-RH	STAINLESS	75.69	20.68	48.26	1	2.72	220-240	6.5	920	50-60	1	EURO	C€
40700.0137	G9WD-RH	STAINLESS	75.69	20.68	48.26	1	2.72	220-240	6.5	920	50-60	1	UK	CE



SOLD SEPARATELY

Hopper/Lid Assembly 36845.0000

**Hopper Partition** 

# **Portion Control Series Grinder**

Portion controlled for the right amount of coffee every time, with three batch sizes per hopper

Two hoppers hold 2.7kg each of regular, decaf or specialty coffee beans

Three batch sizes per hopper, with individual grind profiles

Compatible with BrewWISE TF, SG, ICB

# BrewWISE® intelligence means the Smart Funnel® manages the grinding and brewing process from start to finish:

Grinder adjusts the grind time for each batch to deliver just the right grind volumes

Grinder communicates coffee batch size and coffee name to the Smart Funnel during grinding process

BrewWISE brewer reads the information in the Smart Funnel, adjusts the recipe, and brews a flavorful batch of coffee



G9-2TA DBC

	D	ESCRIPTION				CAPAC	CITY			ELEC	TRICAL			AGENCY
Product #	Model	Finish	Height	Dimensions x Width x Centimeter	Depth	Number of Hoppers	Kg per Hopper	Volts	Amps	Watts	Hertz	Phase	Plug	Listing
33700.0007	G9-2TB DBC	STAINLESS	68.83	21.08	45.72	2	2.72	100	9.4	940	50	1	NEMA	
33700.0132	G9-2TA DBC	STAINLESS	68.83	21.08	45.72	2	2.72	220-240	6.5	920	50-60	1	EURO	Œ

# French Press Portion Control Series Grinder

Portion controlled for the right amount of coffee every time, with three batch sizes per hopper

Accommodates up to 20.3cm tall cafetière or funnel for drip-style brewer

Multi-batch setting allows users to specify a French press brew size or grind enough coffee into a funnel to brew larger amounts of drip-style coffee

Compatible with VP, CW, Axiom, SmartWAVE®

### FPG-2 A DBC

Two hoppers hold 1.36kg each of regular and decaf or specialty beans

Digital touch pad for front-of-machine programming and LCD readout



French press for display purposes only, not available for purchase



FPGA

UA

	D	ESCRIPTION	l			CAPAC	ITY		AGENCY					
Product #	Model	Finish	Height	Dimension x Width x entimeter	Depth	Number of Hoppers	Kg per Hopper	Volts	Amps	Watts	Hertz	Phase	Plug	Listing
36400.0132	FPGA-2	STAINLESS	56.90	21.08	25.40	2	1.36	220-240	1.5	360	50-60	1	EURO	
36400.0137	FPGA-2 DBC	STAINLESS	56.90	21.08	25.40	2	1.36	220-240	1.5	360	50-60	1	UK	
36800.0132	FPGA	STAINLESS	51.60	21.08	28.70	1	1.36	220-240	1.5	330-360	50-60	1	EURO	
36800.0137	FPGA SST	STAINLESS	51.60	21.08	28.70	1	1.36	220-240	1.5	330-360	50-60	1	UK	

# **Bulk Series Grinder**

High volume grinding systems with turbo action that draws the coffee through the chamber for greater grinding speed and efficiency

### G3A HD

Grinds .45kg in approximately 30 seconds

Wide range of grinds can be selected

Convenient cleaning lever ensures complete clean out of grind chamber



	CAPAC	CITY		AGENCY										
Product #	Model	Finish	Dimensions Height x Width x Depth (Centimeters)		Number of Hoppers	Kg per Hopper	Volts	Amps	Watts	Hertz	Phase	Plug	Listing	
22100.0232	G3A HD	BLACK	67.31	18.54	40.64	1	0.91	220-240	6.5-7.8	990-1080	50-60	1	EURO	C€
22100.0023	G3A HD	BLACK	67.31	18.54	40.64	1	1.36	220-240	6.5	990-1080	60	1	KOREA	C



# **Crescendo®**

Authentic single-cup espresso served pure, or built into your choice of 9 café beverages

Touchpad features two programmable portion sizes, 8 and 12oz and 9 beverage choices, plus hot water

9 bar brew pressure used with a variable brew group produces an excellent single or double shot with beautiful crema

Engineered with three powder hoppers; two 3.3lb hoppers for the larger demand flavors and a third 2.2lb hopper that allows for additional flavor

Large 2.2 lb hopper displays whole coffee beans to provide the visualization of fresh ground coffee for each cup

Pleasing design with a compact footprint



Crescendo

	DESCRIP	TION			CAPACITY	ELECTRICAL								
Product #	Model	Dimensions Height x Width x Depth (Centimeters)			Shots/hr	Volts	Amps	Watts	Hertz	Phase	Plug	Agency		
44300.0200	CRESCENDO	79.40	35.90	49.90	40	220-240	11.5-12.2	2500-2900	50hz	1	EURO	C€		
44300.0202	CRESCENDO	79.40	35.90	49.90	40	220-240	11.5-12.2	2500-2900	50hz	1	NO	C€		
44300.0213	CRESCENDO	79.40	35.90	49.90	40	220-240	11.5-12.2	2500-2900	50hz	1	UK	(€		
44300.0215	CRESCENDO	79.40	35.90	49.90	40	220-240	11.5-12.2	2500-2900	60hz	1	KOREA			

Plumbing: 20-90 PSI. Machine supplied with garden hose fitting.



# **Sure Immersion®**

Fresh, expertly-extracted coffee from an intuitive touchscreen experience

Filter style coffee from a vacuum system with exclusive Air Infusion® extraction control resulting in a clean, balanced cup with a smooth finish

Coffee selections include iced and hot options

Each recipe has programmable air-infusion and immersion control for the Best Result in the Cup™

Dispense fresh coffee in 5 portion sizes, programmable from 6 to 24oz cup, plus carafe

### 220

2 hoppers and two independent grinders with precision burrs for accurate grind profiles



Sure Immersion® 220

	CAPACITY	ITY ELECTRICAL										
Product #	Model	Dimensions Height x Width x Depth (Centimeters)			8oz cups/hr 296mL cups/hr	Volts	Amps	Watts	Hertz	Phase	Plug	Agency
44400.0106	SURE IMMERSION 220	100	40.9	50.3	63	100	13	1300	50/60	1	NO	
44400.0108	SURE IMMERSION 220	100	40.9	50.3	63	200	12	2400	50/60	1	NO	



# Infusion Series® Standard Edition Coffee and Tea Combo

The Infusion Series coffee and tea equipment platform provides Best Result in the  $Cup^{\mathsf{TM}}$  performance with the proven industry knowledge to deliver the lowest cost of ownership

### **ITCBA**

Brews into all BUNN iced tea dispensers (except TDS-5),1.9 to 3.8L airpots, thermal carafes and can accommodate BUNN® ThermoFresh® Servers

The exclusive Peak Extraction® Sprayhead provides improved uniformity of extraction and greater resistance to limescale buildup.



ITCBA

	DESCRI	IPTION			CAPACITY COFFEE	CAPACITY TEA	ELECTRICAL						AGENCY
Product #	Model	Dimensions Height x Width x Depth (Centimeters)		236mL cups/hour	236mL cups/hour	Volts	Amps	Watts	Hertz	Phase	Plug	Listing	
52200.0500	ITCBA	88.90	25.65	60.45	120*	337	220-240	13.2-14.1	2900-3400	50-60	1	EURO	C€
52200.0502	ITCBA	88.90	25.65	60.45	120*	337	220-240	13.2-14.1	2900-3400	50-60	1	KOREA	C

Plumbing: 138-621 kPa. Machines supplied with 1/4" Male flare fitting. All plumbed models that are CE listed feature backflow prevention.







Coffee/Tea Filter Pack 20138.0000

Airpots and Thermal Carafes

# Infusion Series® Standard Edition Coffee and Tea Combo High Volume

The Infusion Series coffee and tea equipment platform provides Best Result in the Cup™ performance with the proven industry knowledge to deliver the lowest cost of ownership

Achieve a variety of flavor profiles and batch options with programmable Digital Brewer Control.

BrewWISE® intelligence with pre-infusion and pulse brew ensures ultimate control of your brewing process and maximum flavor extraction.

The exclusive Peak Extraction® Sprayhead provides improved uniformity of extraction and greater resistance to limescale buildup

High volume model includes Smart Funnel® for coffee; compatible with BrewWISE® grinders

Large 3gal tank provides back-to-back brewing capacity



	DESCRIF	PTION			CAPACITY COFFEE	CAPACITY TEA	ELECTRICAL						AGENCY
Product #	Model	Dimensions Height x Width x Depth (Centimeters)		236mL cups/hour	236mL cups/hour	Volts	Amps	Watts	Hertz	Phase	Plug	Listing	
52300.0500	ITCB-DV HV	88.9	25.4	61.0	366	336	220-240	11.0-12.0	2400-2900	50-60	1	EURO	Œ

Compatible Dispensers - TD4T, TDS-3, TDO-4, TDO-N-3.5, TDO-N-4 Tea Dispensers, 1 and 1.5gal ThermoFresh® Severs

SOLD SEPARATELY





Coffee/Tea Filter Pack

TF Servers with Stand



# COLD COFFEE SOLUTIONS



BUNN offers a variety of profitable solutions for your Cold Coffee menu. From fresh-brewed tailored recipes by the batch to cold brew concentrate dispensers for multiple gallons of finished drinks, we have you covered.

PRODUCT	PAGE NUMBER
Infusion Series® Coffee Brewer Family - ICB	5-7
Infusion Series® Tea & Coffee Combo Brewer Family - ITCB	33-34
Nitron <sub>2</sub> ® Family	37-38
Ultra® Family	46-47

## Nitron<sub>2</sub>® Cold Draft

Keg-free design delivers authentic Cold Brew taste without need for a complex brewing process

Achieve a nitro infusion with no kegs to change-out, store, clean, or sanitize. Uses two 3.8L concentrate BIBs or BUNN refillable containers (for Ball-valve models) or two 1.9L concentrate BIBs (for Scholle models) that staff are already familiar with and each BIB yields multiple gallons of finished drinks

The Nitron® Experience: No milk or sugar needed! BUNN's exclusive in-line gas infuser produces up to 3 minutes\* of cascading micro-bubbles, resulting in a nitro cold brew crowned with a smooth, silky stout-like head that tastes distinctively creamy with a velvety soft mouthfeel

Outfit the standard and nitro taps with separate beverages - your choice of cold brew coffee, iced coffee, or iced tea - all from one slim, 25.4cm wide countertop design

At a rate of one 473ml drink per minute, can dispense 60 drinks before exceeding 5°C

\*Results based on product concentrate used



Nitron<sub>2</sub>® Cold Draft (All Black Door)

		DESCRIPTION	ı					ELECTRICAL
Product #	Model	Removable Graphic Door	All Black Door	Temperature Setting °C	Heigh	Dimensions t x Width x Centimeters	Depth	Volts
51600.0024	NITRON BALL-VALVE EURO 4:1 to 12:1	NO	YES	5	86.36	25.40	72.14	220-240
<u>51600.0025</u>	NITRON BALL-VALVE UK 4:1 to 12:1	NO	YES	5	86.36	25.40	72.14	220-240
51600.0034	NITRON ALL-NITRO BALL VALVE 4:1 to 12:1	NO	YES	5	86.36	25.40	72.14	220-240
51600.0037	NITRON ALL-NITRO SCHOLLE CE 4:1 to 12:1	NO	YES	5	86.36	25.40	72.14	220-240

## Nitron<sub>2</sub>® Cold Draft Gas Module

220-240V 50-60Hz NITRON Gas Module CE, UK Plug

Designed to work directly with the Nitron Cold Draft dispenser, the Gas Module accessory is an optional external gas source to be used in place of high-pressure tanks or nitrogen generators. The Gas Module features a built-in multi-stage air filtration system to remove impurities and moisture from the air to assure great tasting Nitro beverages.

#### Features:

- System design allows for quick access to internal components for ease of service, with just a few hand tools
- Compatible with all Nitron Cold Draft dispensers, the modular unit can be installed under or next to the machine or beneath the counter in a cabinet. Its modular design works with new and existing Nitron dispensers already in service
- PM frequency to replace the internal air filters requires annual schedule with 1 Nitron dispenser and every 6 months when connected to 2 Nitron dispensers
- The Gas Module features integrated multi-stage FDA-compliant filters to remove impurities and moisture from the air
- Compact, space-saving design produces its own unlimited supply of gas for up to two Nitron dispensers, eliminating the need for high-pressure tanks and nitrogen generators
- 220-240V with UK plug for easy set-up and includes 8-feet of gas line with 1/4" female flare fitting (washer included) for quick connection to the Nitron dispenser
- Supports up to two Nitron dispensers



Nitron₃® Cold Draft Gas Module

	DESCRIPTION				ELECTRI	CAL	AGENCY
Product #	Model	Height x V	ensions Vidth x D :imeters)	epth	Volts	Plug	Listing
55660.0002	NITRON GAS MODULE 220-240v CE UK Plug	11.9	21.1	37.1	220-240	UK	C€
55660.0003	NITRON GAS MODULE 220-240v CE EURO Plug	11.9	21.1	37.1	220-240	EURO	C€



## iMIX® Series

Sleek powdered beverage dispenser delivers hot drinks with exceptional reliability and taste - all from an operator friendly design

#### iMIX 5S+

Five 3.6kg hoppers

LED backlit door graphics

Variable speed motors allow control of product consistency in mixing chamber (.75 to 6.6g powder per second)

Side-hinged door option

Display allows adjustments and service operational testing from front of machine, communicates advertising messages, machine status, and technical support contact information

Dispense 68 355ml cups in 37 minutes before dropping 5.6°C from first cup serving temperature

Set as push and hold or single size portion control

#### iMIX 3

Three 3.6kg hoppers

LED backlit door graphics

Variable speed motors allow control of product consistency in mixing chamber (.75 to 6.6g powder per second)

Left or top-hinged door option

Dispense 36 355ml cups in 14 minutes before dropping 5.6°C from first cup serving temperature

Display allows adjustments and service operational testing from front of machine, communicates machine status, technical support contact information, and advertising messages

Three Sized Portion Control







iMIX-5S+A

	DESCI	RIPTION					AGENCY				
Product #	Model		Dimensions t x Width x Centimeters	Depth	Volts	Amps	Watts	Hertz	Phase	Plug	Listing
36900.0014	iMIX-3A	83.31	31.24	61.21	220-240	13.6-14.5	3000-3500	50-60	1	EURO	Œ
36900.0031	iMIX-3A	83.31	31.24	61.21	220-240	13.6-14.5	3000-3500	50-60	1	KOREA	C
38100.0005	iMIX-5S+A	83.31	49.02	60.96	220-240	13.6-14.5	3000-3500	50-60	1	EURO	C€

Plumbing: 138-621 kPa. Machines supplied with 1/4" Male flare fitting. All plumbed models that are CE listed feature backflow prevention.





## Precise Temperature Medium Volume

Accuracy, adjustability, energy efficiency and styling in a quality hot water dispenser

#### 11.4L tank

Precise temperature control and hot water on-demand to 100°C

Contemporary, low profile design for front-of-house and self-service

Eco-friendly technology maximizes energy use

Thinsulate® tank insulation improves energy efficiency

Programmable "Energy Saver Mode" reduces operating costs during idle periods

LED display provides simple temperature adjustment

Intuitive blue LED dispense button

Cup clearance accommodates a range of serving options for custom-crafted, hand pour coffees and teas



H3XA with 100C

		DESCRI	PTION			CAPACITY WATER INPUT 15.6°C			ELECTRIC	CAL			AGENCY
Product #	Model	Height	Pimension x Width > entimete	Depth	Temperature Setting °C	L/hr	Volts	Amps	Watts	Hertz	Phase	Plug	Listing
45300.0000	H3EA Element	49.02	19.3	56.52	96	29.9	220-240	11.5-12.5	2500-3000	50-60	1	UK	C€
45300.0002	H3EA Element	49.02	19.3	56.52	96	29.9	220-240	11.5-12.5	2500-3000	50-60	1	EURO	C€ EH[
45300.0004	H3EA Element	49.02	19.3	56.52	96	29.9	220-240	11.5-12.5	2500-3000	50-60	1	KOREA	
45300.0009	H3XA Element	49.02	19.3	56.52	96	29.9	220-240	11.5-12.5	2500-3000	50-60	1		

Plumbing: 138-621 kPa. Machine supplied with 1/4" BSPP Male flare fitting.



## **Precise Temperature** Medium Volume

Accuracy, adjustability, energy efficiency and styling in a quality hot water dispenser

18.9L tank

Thinsulate® tank insulation provides increased energy efficiency

LED display provides simple temperature adjustment

Digital thermostat provides consistent and accurate temperatures of 15.6°-100°C

Programmable "Energy Saver Mode" reduces operating cost during idle periods



H5XA Element (Stainless)



H5XA Element (White)



H5XA Element (Black)

		DE	SCRIPTIC	ON			CAPACITY WATER INPUT 15.6°C			ELECTRIC	AL			AGENCY
Product #	Model	Height	imension k Width a entimete	k Depth	Finish	Temperature Setting °C	L/hr	Volts	Amps	Watts	Hertz	Phase	Plug	Listing
43600.0002	H5XA Element	72.40	18.00	44.50	STAINLESS	100	36.6*	208	19.5	4050	60	1	NO	(NSF.)
43600.0003	H5XA Element	72.40	18.00	44.50	STAINLESS	100	36.6*	240	16.9	4050	60	1	NO	(NSF.)
43600.0013	H5XA Element	72.40	18.00	44.50	STAINLESS	100	36.6*	220-240	15.5-16	3400-3800	50/60	1	EURO	C€ EH[
43600.0022	H5XA Element	72.40	18.00	44.50	BLACK	100	36.6*	220-240	15.5-16	3400-3800	50/60	1	EURO	C€ EH[
43600.0023	H5XA Element	72.40	18.00	44.50	WHITE	100	36.6*	220-240	15.5-16	3400-3800	50/60	1	EURO	CE EH[
43600.0032	H5XA Element	72.40	18.00	44.50	STAINLESS	100	36.6*	220-240	15.5-16	3400-3800	50/60	1	NO	C€
43600.0035	H5XA Element	72.40	18.00	44.50	STAINLESS	100	36.6*	220-240	15.5-16	3400-3800	50/60	1	NO	C€
43600.0041	H5XA Element	72.40	18.00	44.50	STAINLESS	100	36.6*	220-240	15.5-16	3400-3800	50/60	1	KOREA	
43600.0043	H5XA Element	72.40	18.00	44.50	STAINLESS	100	36.6*	220-240	15.5-16	3400-3800	50/60	1	NO	
43600.0046	H5XA Element	72.40	18.00	44.50	STAINLESS	100	36.6*	220-240	15.5-16	3400-3800	50/60	1	CHINA	QS compliant

Plumbing: 138-621 kPa. Machine supplied with 1/4" OD Male flare fitting.

SOLD SEPARATELY



## **Constant Temperature** *Medium Volume*

#### HW2A

Space-saving machine just 18cm wide to fit any counter

High quality, easy-to-clean stainless steel exterior and tank for a long life

Includes drip tray

#### H5E/EA PC

Three programmable volume settings and one push and hold continuous dispense button



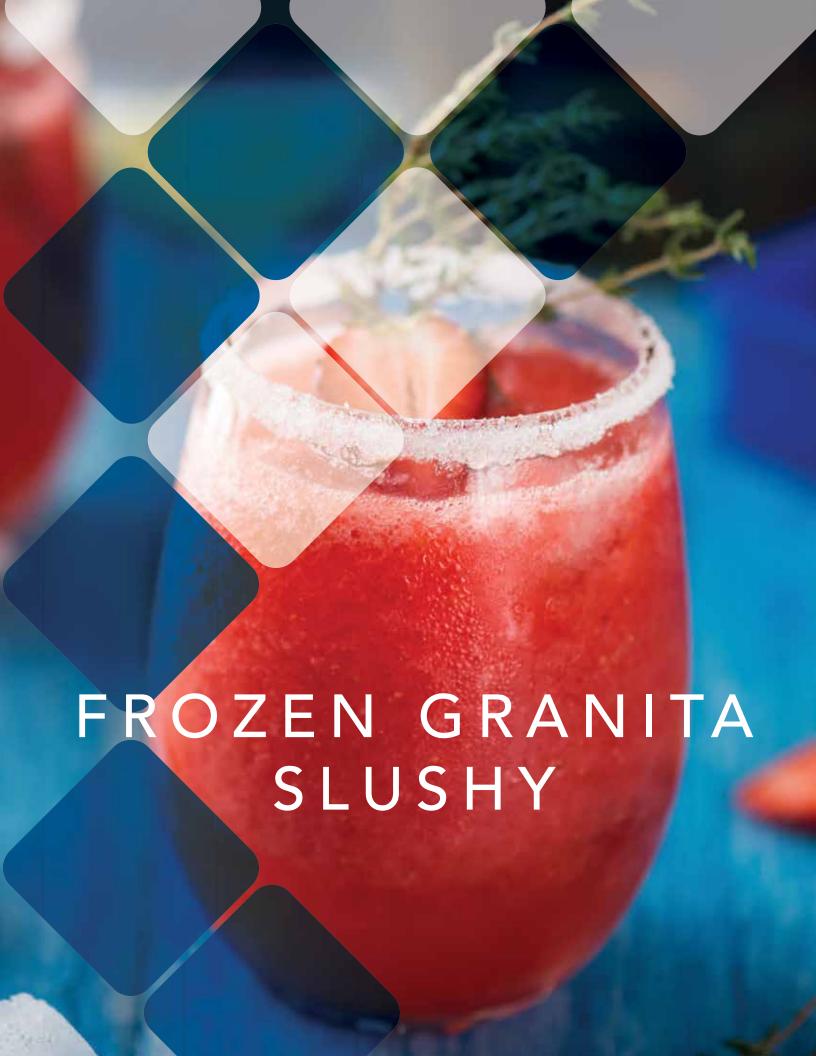




H5E/EA PC

		DESCRIPTION	ON			CAPACITY			ELECTRICA	\L			AGENCY
Product #	Model	Height	Dimension x Width : entimete	x Depth	Temperature Setting °C	L/hr	Volts	Amps	Watts	Hertz	Phase	Plug	Listing
02500.0002	HW2A	60.96	18.03	36.32	93.3	19.3	220-240	7.3-7.9	1600-1900	50-60	1	EURO	CE EHE
39100.0003	H5EA PC	72.14	17.78	39.37	18.3-96.1	40.1	220-240	15.5-16	3400-3800	50-60	1	EURO	C€ EAE

SOLD SEPARATELY



## **Ultra® Series**

Frozen beverage dispenser with reversing auger technology for superior mixing and freezing

#### Manual Fill

Two 11.36L hoppers

Pour water and product mix directly into hopper; special plumbing not required

Torque sensor technology maintains consistent product thickness for superior beverages

Reversing auger insures product quality and product presentation in the hopper

High efficiency LED lighting



Ultra-2A

		DESCR	IPTION					ELECT	TRICAL			AGENCY
Product #	Model	Height	Dimension x Width x Centimeter	Depth	Finish	Volts	Amps	Watts	Hertz	Phase	Plug	Listing
34000.0002	ULTRA-2A	81.28	40.64	62.23	BLACK	220-240	4.7-5.1	1050-1100	50-60	1	EURO	CE (NSF)
34000.0003	ULTRA-2A	81.28	40.64	62.23	STAINLESS/WHITE	220-240	4.7-5.1	1050-1100	50-60	1	EURO	CE (NSF)
34000.0573	ULTRA-2A	81.28	40.64	69.85	BLACK	220-240	4.7-5.1	1050-1100	50-60	1	No	CE (NSF.)

SOLD SEPARATELY



**ULTRA-2 Hopper Group** 34000.0402, 34000.0403

## **Ultra® Series**

Frozen beverage dispenser with reversing auger technology for superior mixing and freezing

Two 11.36L hoppers

High efficiency LED lighting

Torque sensor technology maintains consistent product thickness for superior beverages

Reversing auger insures product quality and product presentation in the hopper

### Liquid Autofill

Liquid Autofill product hoppers automatically replenish

Designed to be used with Brix Pumps

#### **CF Valve Autofill**

Constant flow control for accurate brixing of product; Internal brixing allows interface with standard BIB pumping



Ultra-2A

		DESC	RIPTION	l					ELECTRICA	L			AGENCY
Product #	Model	Height:	imensior x Width : entimete	x Depth	Finish	CF Valve	Volts	Amps	Watts	Hertz	Phase	Plug	Listing
34000.0066	ULTRA-2A Liquid Autofill	81.28	40.64	62.23	BLACK	NO	220-240	4.7-5.1	1050-1100	50-60	1	EURO	C€
34000.0557	ULTRA-2A CFV Liquid Autofill	81.28	40.64	62.23	BLACK	YES	220-240	4.7-5.1	1050-1100	50-60	1	EURO	C€

Plumbing: 138-621 kPa. Machines supplied with 1/4" Male flare fitting. All plumbed models that are CE listed feature backflow prevention.





## ThermoFresh® Digital Gauge Servers

Holds temperature for hours without traditional warming plates

#### **TF Server**

Digital timer begins to count up in one minute increments to specifically display how long the brewed beverage has been stored; requires four AAA batteries; display shows low battery symbol

Brew-thru lid design also features a pour spout for easy emptying and cleaning

#### TF Server without Stand

Ideal with Infusion Series® Coffee Brewer (ICB)

#### **TF Server Stand**

Use for easy dispensing; 17.9cm cup clearance

Built-in drip tray is easily removed for cleaning or providing extra clearance for large vessels



3.8L TF Server



TF Server Stand



3.8L TF Server (Stand included)

					DIGITAL GUAGE	SERVERS			
Product #	Model	Height	Dimension: x Width x Centimeter	Depth	Holding Capacity	Includes Stand	Finish	Compatible Brewers	Agency
42700.0200	TF Server DSG3	52.58	23.62	33.02	3.8L	YES	STAINLESS/ BLACK	Single TF DBC, Dual TF	
42750.0200	TF Server DSG3	57.66	23.62	33.02	5.7L	YES	STAINLESS/ BLACK	DBC, ITCB, ITCB HV	(NSF.)
42700.0250	TF Server DSG3	32.00	23.11	32.26	3.8L	NO	STAINLESS/ BLACK	ICB	(MOL.)
42750.0250	TF Server DSG3	37.34	23.11	32.26	5.7L	NO	STAINLESS/ BLACK	ICB Twin	
54473.1000	TF Server Stand	24.64	23.50	33.02	N/A	N/A	BLACK	TF Servers Without Stand	

## ThermoFresh® Mechanical Gauge Servers

Holds temperature for hours without traditional warming plates

#### **TF Server**

Glass sight gauge on front of server allows for visible indication of level capacity

Brew-thru lid design also features a pour spout for easy emptying and cleaning

Translucent faucet guard for visibility while dispensing

#### TF Server without stand

Ideal with Infusion Series® Coffee Brewer (ICB)

#### TF server stand

Use for easy dispensing; 17.9cm cup clearance

Built-in drip tray is easily removed for cleaning or providing extra clearance for large vessels

#### TITAN TF SERVER

11.4L or 5.7L capacity

Insulated and portable

Large cup clearance for a variety of dispensing options



3.8L TF Server without Stand



TF Server Stand



TF Server Stand



5.7L TF Server (Stand included)

				М	ECHANICAL GAUGE	SERVERS			
Product #	Model	Height	Dimension x Width x Centimeter	Depth	Holding Capacity	Includes Stand	Finish	Compatible Brewers	Agency
44000.0200	TF SERVER	52.83	23.62	33.02	3.8L	YES	STAINLESS/ BLACK		
44000.0201	TF SERVER WITH TIMER	52.83	23.62	33.02	3.8L	YES	STAINLESS/ BLACK	SINGLE TF DBC DUAL TF DBC,	
44050.0200	TF SERVER	52.83	23.62	33.02	5.7L	YES	STAINLESS/ BLACK	ITCB ITCB HV	(NSE)
44050.0203	TF SERVER	58.17	23.62	33.02	5.7L	YES	BLACK		
44000.0250	TF SERVER	32.04	23.11	30.15	3.8L	NO	STAINLESS/ BLACK		
44050.0250	TF SERVER	37.30	23.11	30.15	5.7L	NO	STAINLESS/ BLACK	ICB ICB TWIN	
44050.0251	TF SERVER	37.30	23.11	30.15	5.7L	N/A	BLACK		
46300.0000	TITAN TF SERVER	58.2	29.7	38.9	5.7L	N/A	STAINLESS	TF, ICB SERVERS	
54473.1000	TF SERVER STAND	24.64	23.50	33.02	N/A	N/A	BLACK	N/A	
39400.0001	TITAN TF SERVER	60.2	35.1	43.9	N/A	N/A	STAINLESS	TITAN	

# Infusion Series® Soft Heat® Server System

BUNN-exclusive Soft Heat technology supplies controlled heat to the brewed coffee within the server whenever it's docked on the brewer, ensuring ideal holding temperatures and optimal flavor for longer periods

#### SH Server

5.7L capacity; choose from five optional holding time settings

Safety-Fresh® brew-thru lid with vapor seal and spill prevention

Soft grip handle for secure portability

#### SH Docking Station

Remote one and two server docking stations with 10.2cm legs

Instant power contact with servers

Add additional remote stations to increase volume



2SH Docking Station



1 SH Server and Docking Station

		DESCRIPTION				ELECTRICAL
Product #	Model	Finish	Hei	Dimensions ght x Width x De (Centimeters)	pth	Volts
27850.0200	INFUSION SERIES® 5.7L SH SERVER	BLACK/STAINLESS	36.70	23.00	33.70	N/A
27850.0213	INFUSION SERIES® 5.7L SH SERVER	BLACK	36.70	23.00	33.70	N/A
27825.0300	INFUSION SERIES® 1SH DOCKING STAND	STAINLESS	23.62	25.91	29.97	220-240
27875.0300	INFUSION SERIES® 2SH DOCKING STAND	STAINLESS	23.62	51.31	29.97	220-240

## **Soft Heat® Server System**

BUNN-exclusive Soft Heat technology supplies controlled heat to the brewed coffee within the server whenever it's docked on the brewer, ensuring ideal holding temperatures and optimal flavor for longer periods

#### **SH Server**

5.7L capacity; choose from five optional holding time settings

Soft grip "bail" handle for secure portability

#### **SH Docking Station**

Remote one and two server docking stations with 10.2cm legs

Instant power contact with servers

Add additional remote stations to increase volume





1 SH Server and Docking Station

SOFT HEAT SERVER SYSTEMS															
Product #	MODEL	Height 2	imensior k Width : entimete	x Depth	Holding Capacity	Setting	Finish	Volts	Amps	Watts	Hertz	Phase	Plug	Compatible Brewers	Agency
27850.0001	SH SERVER	42.16	21.59	35.56	5.7L	N/A	STAINLESS/ BLACK								
27850.0004	SH SERVER	42.16	21.59	35.56	5.7L	N/A	BLACK								
27850.0006	SH SERVER	42.16	21.59	35.56	5.7L	45 MIN	STAINLESS/ BLACK								
27850.0008	SH SERVER	42.16	21.59	35.56	5.7L	60 MIN	BLACK								
27850.0009	SH SERVER	42.16	21.59	35.56	5.7L	120 MIN	STAINLESS/ BLACK							SINGLE SH	
27850.0016	SH SERVER	42.16	21.59	35.56	5.7L	240 MIN	STAINLESS			N/A				DBC DUAL SH	(NSF.)
27850.0022	SH SERVER	42.16	21.59	35.56	5.7L	120 MIN	BLACK							DBC SINGLE SH	UL LISTED
27850.0023	SH SERVER	42.16	21.59	35.56	5.7L	N/A	STAINLESS/ BLACK							DUAL SH	
27850.0026	SH SERVER	42.16	21.59	35.56	5.7L	90 MIN	BLACK								
27850.0027	SH SERVER	42.16	21.59	35.56	5.7L	120 MIN	STAINLESS/ BLACK								
27850.0035	SH SERVER	42.16	21.59	35.56	5.7L	N/A	STAINLESS								
27850.0046	SH SERVER	42.16	21.59	35.56	3.8L	60 MIN	STAINLESS/ BLACK								
27850.0047	SH SERVER	42.16	21.59	35.56	5.7L	120 MIN	BLACK								
27825.0001	1SH DOCKING STATIONS	34.42	25.65	33.53	1 SH SERVER	N/A	STAINLESS	220-240	0.33-0.36	70-85	50-60	1	EURO	1 SH SERVER	
27825.0002	1SH DOCKING STATIONS	34.42	25.65	33.53	1 SH SERVER	N/A	STAINLESS	220-240	0.33-0.36	70-85	50-60	1	UK	1 SH SERVER	CENSE



## **Thermal Carafes, Pitchers and Airpots**

#### Thermal Carafe

Highly durable stainless steel interior and exterior

#### Thermal Pitcher

Stainless steel lining ensures hot coffee for hours

#### Push Button Airpot

Brew-thru pump Assembly - no need to remove for brewing

## Lever-Action Airpot

Brew-thu lid with lever-action for easy use







Lever-Action Airpot

Push-Button Airpot





Seamless Thermal

Carafe

			CARAFI	ES			
Product #	Model	Capacity	Liner	Lid Color	Quantity per Case	Compatible Brewers	Agency
36029.0001	DELUXE THERMAL CARAFE	1.9L	STAINLESS STEEL	BLACK	1		
36029.0000	DELUXE THERMAL CARAFE	1.9L	STAINLESS STEEL	BLACK	12		
36252.0001	DELUXE THERMAL CARAFE	1.9L	STAINLESS STEEL	ORANGE	1		
36252.0000	DELUXE THERMAL CARAFE	1.9L	STAINLESS STEEL	ORANGE	12	SMARTWAVE	(NSE)
51746.0001	SEAMLESS THERMAL CARAFE	1.9L	STAINLESS STEEL	BLACK	1	CWTF-TC	MOL.
51746.0101	SEAMLESS THERMAL CARAFE	1.9L	STAINLESS STEEL	BLACK	12		
51746.0006	SEAMLESS THERMAL CARAFE	1.9L	STAINLESS STEEL	ORANGE	1		
51746.0007	SEAMLESS THERMAL CARAFE	1.9L	STAINLESS STEEL	GREEN	1		
	<b>.</b>		PITCHEI			_	
Product # 39430.0000	<b>Model</b> VACUUM	Capacity 1.9L	Liner STAINLESS STEEL		per Case	<b>Brewers</b> SMARTWAVE	Agency (NSF.)
39430.0100	VACUUM	1.7L	STAINLESS STEEL		6	SMARTWAVE	
39430.0100	VACUUIVI	1.9L	AIRPOT		0	SIVIARTIVAVE	
Product #	Model	Capacity	Liner	-	per Case	Brewers	Agency
28696.0002	PUSH-BUTTON	2.2L	GLASS		1		
28696.0006	PUSH-BUTTON	2.2L	GLASS		6		
13041.0001	PUSH-BUTTON	2.5L	GLASS		1		<u>(I)</u>
13041.0101	PUSH-BUTTON	2.5L	GLASS		6	CW-APS	Intertek
32700.0000	LEVER-ACTION	2.2L	GLASS		6	ICB ICB TWIN	
32125.0000	LEVER-ACTION	2.5L	STAINLESS STEEL		1	SMARTWAVE CWTF-APS	
32125.0100	LEVER-ACTION	2.5L	STAINLESS STEEL		6	CWTF TWIN APS ITCB	
32130.0000	LEVER-ACTION	3L	STAINLESS STEEL		1	AXIOM APS	NCF
32130.0100	LEVER-ACTION	3L	STAINLESS STEEL		6		(NSF.)
		3.8L	STAINLESS STEEL		1		
36725.0000	LEVER-ACTION	J.OL	STAINLESS STELL		•		

# **Universal Airpot Racks**

Versatile merchandising system for airpots

Displays can be combined or taken apart easily for greater flexibility

Sturdy, carbon-steel wire construction with vinyl coating resists corrosion, easy to clean

Configurations available for two to six airpots



UNIV-2 APR



UNIV-3 APR



UNIV-4 APR

AIRPOT RACKS										
Product #	Model	He	Dimensions ight x Width x De (Centimeters)	Capacity						
35728.0000	UNIV-2 APR (1 Upper, 1 Lower)	35.81	19.05	61.21	TWO AIRPOTS					
35728.0001	UNIV-2 APR (2 Lower)	17.53	37.85	28.45	TWO AIRPOTS					
35728.0002	UNIV-3 APR (3 Lower)	17.53	58.17	28.45	THREE AIRPOTS					
35728.0003	UNIV-4 APR (2 Upper, 2 Lower)	35.56	37.85	63.25	FOUR AIRPOTS					
35728.0004	UNIV-5 APR (3 Upper, 2 Lower)	35.56	58.17	63.25	FIVE AIRPOTS					
35728.0005	UNIV-6 APR (3 Upper, 3 Lower)	35.56	58.17	63.25	SIX AIRPOTS					

# **Iced Tea and Iced Coffee Dispensers**

Solid stainless construction stands up to demands of foodservice environments

Sump dispense valves assure complete dispensing of beverage

Variety of shapes and sizes for every counter configuration









TD3T-N	Narrow	Square

				NARROW		
Product #	Model	Capacity	Handles	Additional Feature	Brewers	Agency
39600.0001	TDO-N-3.5	13.2L	FRONT/BACK	STANDARD FAUCET, SOLID LID		
39600.0031	TDO-N-3.5	13.2L	FRONT/BACK	LIFT HANDLE, SOLID LID		
39600.0002	TDO-N-4.0	15.1L	FRONT/BACK	STANDARD FAUCET, SOLID LID		
43900.0001	TD3T-N	11.4L	FRONT/BACK	LIFT HANDLE, BREW-THRU LID		
43900.0002	TD3T-N	11.4L	FRONT/BACK	LIFT HANDLE, SOLID LID	TALL MODELS	
39600.0047	TDO-N-3.5	13.2L	FRONT/BACK	PINCH TUBE, SOLID LID	W/ 73.66CM TRUNK: TB3, ITCB, ITCB HV	(NSF.)
39600.0059	TDO-N-3.5	13.2L	FRONT/BACK	PINCH TUBE, SOLID LID		
39600.0081	TDO-N-3.5	13.2L	FRONT/BACK	STANDARD FAUCET BREW-THRU LID		
39600.0083	TDO-N-3.5	13.2L	FRONT/BACK	BREW-THRU LID, PINCH TUBE		
39600.0065	TDO-N-3.5	13.2L	FRONT/BACK	HEM	SHORT MODELS	
39600.0066	TDO-N-2.0	7.8L	FRONT/BACK	HEM	W/ 65.41CM TRUNK: TB3, ITCB	
				SQUARE		
03250.0003	TD4	15.1L	SIDE	SOLID LID	SHORT MODELS W/ 65.41CM TRUNK:	
03250.0006	TD4T	15.1L	SIDE	BREW-THRU LID	TB3, ITCB	
03250.0005	TD4T	15.1L	SIDE	BREW-THRU LID, TALL	TALL MODELS	
03250.0018	TD4T	15.1L	SIDE	BREW-THRU LID, TALL, NO DECAL	W/ 73.66CM TRUNK: TB3, ITCB, ITCB HV	(NSE)
03250.0004	TD4T	15.1L	SIDE	SOLID LID, NUDGER HANDLE		(NOI.)
			CYL	INDER - ROUND		
33000.0000	TDS-3	11.4L	SIDE	STAINLESS LID		
33000.0023	TDS-3.5	13.2L	SIDE	STAINLESS LID	TB3 ITCB	
33000.0001	TDS-5	18.9L	SIDE	STAINLESS LID	ITCB HV	_
			CY	LINDER - OVAL		NSF.
34100.0000	TDO-4	15L	SIDE	SOLID, PLASTIC LID		
34100.0002	TDO-4	15L	SIDE	BREW-THRU PLASTIC LID	TB3	
34100.0001	TDO-5	18.9L	SIDE	SOLID, PLASTIC LID	ICB ITCB DV	
34100.0003	TDO-5	18.9L	SIDE	BREW-THRU PLASTIC LID		(NSF.)
37100.0000	TDO-3.5 LP	13.2L	SIDE	BREW-THRU PLASTIC LID		
34100.0007	TDO-4	15L	SIDE	SOLID PLASTIC LID		
34100.0011	TDO-4	18.9L	SIDE	SOLID, PLASTIC LID WITH BREW THRU OPTION		
34100.0030	TDO-4	18.9L	SIDE	PINCH TUBE FAUCET		

## **Coffee Decanters**

#### **EASY POUR®**

BUNN® exclusive design; high quality stainless steel base with drip proof, fast-pour lip

Clear, impact-resistant material complies with FDA regulations for food contact

#### Glass decanters

Reliable, shatter-resistant, and perfectly balanced with laboratory-grade, stress-free glass







Easy Pour®

		DECANTERS				
Product #	Model	Capacity	Handle Color	Quantity Per Case	Brewers	Agency
06100.0101	EASY POUR	1.9L	BLACK	1		
06100.0102	EASY POUR	1.9L	BLACK	2		
06100.0103	EASY POUR	1.9L	BLACK	3		
06100.0106	EASY POUR	1.9L	BLACK	6		
06100.0112	EASY POUR	1.9L	BLACK	12		
06100.0124	EASY POUR	1.9L	BLACK	24		
06100.0401	EASY POUR with RFID	1.9L	BLACK	24		
06101.0101	EASY POUR	1.9L	ORANGE	1		
06101.0102	EASY POUR	1.9L	ORANGE	2		
06101.0103	EASY POUR	1.9L	ORANGE	3	Decanter Brewers VP17	
06101.0124	EASY POUR	1.9L	ORANGE	24	AXIOM CW	
42400.0024	GLASS	1.9L	BLACK	24		
42400.0101	GLASS	1.9L	BLACK	1		
42400.0103	GLASS	1.9L	BLACK	3		
42400.0203	GLASS with RFID	1.9L	BLACK	3		
42401.0024	GLASS	1.9L	ORANGE	24		
42401.0101	GLASS	1.9L	ORANGE	1		
42401.0103	GLASS	1.9L	ORANGE	3		
42401.0203	GLASS with RFID	1.9L	ORANGE	3		
06026.0000	STAINLESS	1.9L	BLACK	1		



## **Paper Filters**

Selection of coffee filters is a vital step in brewing perfect coffee - don't settle for anything less than BUNN® quality coffee filters. Using the results of years of research, BUNN manufactures the best filters from high quality, heavy weight paper, so the water flows properly through the coffee. Our filters are uniquely designed for strength with taller walls to help reduce overflow and grounds in your coffee.



BUNN's paper stock used in the manufacturing of our coffee filters is produced using an elemental chlorine-free (ECF) bleaching method.

### **BUNN Paper Filter materials meet:**

Restrictive limits as stated in Resolution ResAP(2002)1 on paper and board materials intended to come into contact with foodstuff.

Compositional and end product requirements stated in the Dutch legislation "Regeling Verpakkingen en gebruiksartikelen, Chapter II, Paper and board, pt 2 Paper and board used as cooking paper and for filtering above 80°C".

Limits stated in the German recommendation BfR XXXVI Paper and board for food contact and the special requirements in BfR XXXVI/1 for Cooking Papers, hot filter papers and filter layers.

Product #	Filter Type	Description	Number per Bag	Bags per Case	Number Cluster	Overall Measure x Base Diameter (millimetres)	Packed per Case	Case Weight (kg)	Cases per Skid/Tier
20115.0000	DECANTER FILTERS	REGULAR C, S, R, O, VLPF, VPR, VPS, VP-17	500	2	50	247.65 x 107.95	1000	1.91	180/15
20122.0000		REGULAR FAST FLOW C, S, R, O, VLPF, VPR, VPS, VP-17	500	2	50	247.65 x 107.95	1000	2.04	180/15
20109.0000		URN - U3, SRU, IC-3	252	1	36	450.85 x 184.15	252	2.49	88/11
20124.0000		URN, 11.4L	252	1	36	482.6 x 184.15	252	2.77	88/11
20111.0000	URN	TITAN, URN	252	1	36	508 x 196.85	252	2.99	84/12
20125.0000	FILTERS	URN, 22.7L	250	1	25	533.4 x 222.25	250	3.4	72/9
20113.0000		URN, 37.9L	250	1	25	603.25 × 222.25	250	4.22	54/9
20131.0000		URN, 37.9L	252	1	36	615.95 x 273.05	252	4.40	36/6
20120.0000		SYSTEM III	252	2	36	384.18 x 136.53	504	3.86	108/12
20100.0000	OTHER FILTERS	TEA BREWERS, SINGLE & DUAL COFFEE BREWERS, 57L URNS, ITCB, SYSTEM II	500	1	50	323.85 x 133.35	500	2.13	150/15
20157.0001	TILILING	GOURMET C FUNNEL	500	2	50	349.25 x 133.35	1000	3.74	60
20138.1000		GOURMET, SINGLE TF, DUAL TF, SINGLE SH, DUAL SH, SINGLE, DUAL, 5.7L URNS	500	1	36	349.25 x 133.35	504	2.49	108/12



# Accessories and Cleaning Agents



Cleaning Tablets

	CLEANING AGENTS AND ACCESSORIES	
Part #	Model	Quantity Per Case
29875.0000	FLOWJET® SYSTEM	ONE
24634.0000	KAY-5 SANITIZER	200 PACKETS
24634.0001	KAY-5 SANITIZER	50 PACKETS
36000.1188	CAFIZA CLEANING TABLETS	TWELVE CONTAINERS
36000.1189	CAFIZA CLEANING TABLETS (100 COUNT)	ONE CONTAINER
37306.0000	URNEX DESCALER	ONE 10Z PACKET
39159.0000	GRINDZ GRINDER CLEANER	ONE CONTAINER
39159.0001	GRINDZ GRINDER CLEANER	TWELVE BOTTLES
39265.0000	SURE TAMP® STEAM RINZA MILK CLEANER	ONE BOTTLE
39265.0001	SURE TAMP STEAM RINZA MILK CLEANER	SIX BOTTLES
39302.0000	REFILLABLE CONTAINER ASSEMBLY	ONE
39637.0000	TABZ BREWER CLEANER	ONE CONTAINER
39637.0001	TABZ BREWER CLEANER	TWELVE CONTAINERS
55605.0000	CAFIZA -CRESCENDO- CLEANING TABLETS (32/BOX)	ONE
40199.0001	SURE TAMP AUTO RINZA MILK CLEANING TABLETS	ONE
50766.0001	SURE IMMERSION FILTER PAPER	ONE ROLL
42933.0001	SURE IMMERSION CLEANING TABLET	ONE JAR

## Stock Funnels



#### **URN FUNNEL**

PRODUCT NUMBER 07022.0012

For use with U3 brewers

## BLACK PLASTIC SPLASHGARD® FUNNEL WITH DECALS

PRODUCT NUMBER 20583 0003



For use with CDBC, CWT, AXIOM®, Smart WAVE® Brewers

PRODUCT NUMBER 29351.0001

> For use with O, R, CDBD Twin, CWT Twin and AXIOM® Twin Brewers

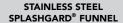


#### **BLACK PLASTIC ITCB FUNNEL**

PRODUCT NUMBER

53463.0008

For use when brewing coffee with new Infusion Series® ITB and ITCB Brewers



PRODUCT NUMBER 20216.0000

> For use with CDBC, CWT AXIOM<sup>®</sup> and Smart WAVE® brewers

PRODUCT NUMBER 20217.0000

For use with O, R, CDBC Twin, CWT Twin and AXIOM® brewers

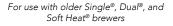


#### STAINLESS STEEL SINGLE/DUAL FUNNEL

PRODUCT NUMBER

20201 1201

32643.0000





PRODUCT NUMBER

Standard w/ bypass

PRODUCT NUMBER 32643.0010

w/D-Ring basket

For use with older BrewWISE®, ThermoFresh®, Soft Heat®, DBC® and ICB brewers



#### SST PLATINUM FUNNEL

PRODUCT NUMBER 54675.0008

> For use with new Infusion Series® Brewers



#### TITAN® FUNNEL

PRODUCT NUMBER 40114.0000

For use with Titan® brewers

#### **GOURMET C FUNNEL**

PRODUCT NUMBER 34559.0000

For use with CDBC, CWT AXIOM® and SmartWAVE® APS and TC brewers

34559 0001 PRODUCT NUMBER

For use with CDBC Twin, CWT Twin and AXIOM® Twin and TC brewers

Universal design – handle may be moved to appropriate side

Allows brewing heavier throw weights

PRODUCT NUMBER 34559.0003

For use with older ITCB

#### TRANSLUCENT COFFEE FUNNEL

PRODUCT NUMBER 20583.0002

For use with VP and CWTF brewers

PRODUCT NUMBER 29351.0000

For use with O, R, CDBC Twin, CWT Twin and AXIOM® Twin brewers

#### TRANSLUCENT TEA FUNNEL

PRODUCT NUMBER 03021.0016

For use with SmartWAVE® brewer

#### TRANSLUCENT TEA FUNNEL

PRODUCT NUMBER 03021 0004

> For use with TB3, TU3, and older ITCB brewers

03021.0005 PRODUCT NUMBER (Quick Dispense)

For use with TB3Q, TU3Q, and older ITB brewers

#### TRANSLUCENT DUAL DILUTION **TEA FUNNEL**

PRODUCT NUMBER 03021 0013

For use with TB6 brewer

PRODUCT NUMBER 03021.0014

For use with TB6O brewer

#### TRANSLUCENT TEA FUNNEL

PRODUCT NUMBER 53463.0010

> For use with new Infusion Series® ITCB Brewers





## **Special Purpose Funnels**

## **Drip Trays** Coffee



#### TRANSLUCENT POUCH PACK FUNNEL

PRODUCT NUMBER 35282.0001

FOR USE WITH TU3Q BREWER

PRODUCT NUMBER 35282.0002

FOR USE WITH TU3 AND TB3 BREWERS

USE WITH RECTANGULAR TEA POUCH PACK



#### POUCH PACK FUNNEL FOR **SATELLITE BREWERS**

PRODUCT NUMBER 35282,0000

FOR USE WITH OLDER SINGLE AND DUAL SH BREWERS



#### POUCH PACK FUNNEL FOR SATELLITE BREWERS

29151.0000 PRODUCT NUMBER **BLACK HANDLE** 

29151.0001 PRODUCT NUMBER ORANGE HANDLE

INTERCHANGEABLE HANDLE ALLOWS USE WILL ALL BUNN DECANTER BREWERS



#### POUCH PACK FUNNEL FOR **SMALL BREW CHAMBER BREWERS**

PRODUCT NUMBER 02073.0010

FOR USE WITH O AND R BREWERS

PRODUCT NUMBER 02774.0010 BROWN PRODUCT NUMBER 02774.0011 BLACK

FOR USE WITH VP AND CWTF BREWERS



#### POUCH PACK FUNNEL FOR LARGE BREW CHAMBER BREWERS

PRODUCT NUMBER 02074.0010

FOR USE WITH O AND R BREWERS

PRODUCT NUMBER 04274 0010 BROWN

PRODUCT NUMBER 04274.0012 BLACK

FOR USE WITH VP AND CWTF BREWERS



## SH BREWERS AND SH STAND

PRODUCT NUMBER 53452.0001



#### **RWS1 WARMER**

PRODUCT NUMBER 20213.0103

**INFUSION SERIES®** TWIN SH BREWERS AND 2 SH STAND



PRODUCT NUMBER 53452.0000



#### **DUAL® BREWERS**

PRODUCT NUMBER 20213.0101



#### LCR-3 HV

PRODUCT NUMBER 41656.0000



#### AIRPOT RACK

PRODUCT NUMBER 25368.0000 TRAY

25367.0000 TRAY PRODUCT NUMBER

LINER



#### THERMOFRESH SERVER®

PRODUCT NUMBER 38931.0000 TRAY

38932.0000 PRODUCT NUMBER TRAY COVER



#### **U3 COFFEE URN**

PRODUCT NUMBER 07284.0000



NOTE: Only funnels #35282.0001, #35282.0002, and

#35282.0000 on this page are designed with SplashGard®

to help deflect hot liquids away from the hand.

## **Drip Trays** Dispensed Water



#### HW2, H5M, and H5X

PRODUCT NUMBER 02497 0000

OHW

PRODUCT NUMBER 02497.0001

## **Drip Trays** Cold Dispensed

## JDF-2S

PRODUCT NUMBER 38765.1000

#### JDF-2S/NITRON EXTENDED

PRODUCT NUMBER 44015.1000

INCREASES CUP CLEARANCE TO 10.25"

#### JDF-4S AND LCR-3

PRODUCT NUMBER 38764.1001

#### JDF-4S EXTENDED

PRODUCT NUMBER

40789.1000

INCREASES CUP CLEARANCE TO 10.25"

## **Drip Trays** Tea



#### TCD AND TDO

PRODUCT NUMBER

## 38029.1000

## **Drip Trays** Frozen Dispensed



## TDO-N

PRODUCT NUMBER 39626.0000 TRAY

39627.0000 PRODUCT NUMBER TRAY COVER



#### **ULTRA-2 WHITE**

PRODUCT NUMBER 28086.0000 TRAY

PRODUCT NUMBER

32068.0000 TRAY COVER

## **Drip Trays** Hot Dispensed



#### FMD-1 AND FMD-2

PRODUCT NUMBER 02571.0000 TRAY

PRODUCT NUMBER

28966.0000 TRAY COVER



#### **ULTRA-2 BLACK**

PRODUCT NUMBER 28086.0001 TRAY

PRODUCT NUMBER

32068.0001 TRAY COVER

#### FMD-3

PRODUCT NUMBER 28699.0000 TRAY

PRODUCT NUMBER

28267.0000

TRAY COVER

#### FMD-4 AND FMD-5

PRODUCT NUMBER 34716.0000 TRAY



PRODUCT NUMBER

34717.0000 TRAY COVER

PRODUCT NUMBER

36984.0000 TRAY

PRODUCT NUMBER

36985.0000 TRAY COVER

#### **IMIX-4 AND IMIX-5**

PRODUCT NUMBER

36670.0000 TRAY

PRODUCT NUMBER

36739.0000 TRAY COVER

## Nitron,® Accessories



#### REFILLABLE CONTAINER ASSEMBLY

PRODUCT NUMBER 39302.0000

#### NITRON SCHOLLE QUICK CONNECT

55324.0000 PRODUCT NUMBER

#### NITRON SCHOLLE QUICK CONNECT

PRODUCT NUMBER 55325,0000

## Clean Contact Solutions



#### ANTI-MICROBIAL FILM

Covers your common contact points and allow your equipment to function normally and won't leave a sticky residue when replaced. EPA registered and NSF approved for food and water contact

#### **ANTI-MICROBIAL PARTS**

Anti-microbial replacement parts for high-frequency contact points such as faucets, handles and dispense membrane switches. Please contact your BUNN Sales representative for availability.



#### **FAUCET ADAPTERS**

Your existing equipment and servers can be part of a clean contact beverage program. Stainless-steel faucet adapters attach to BUNN Soft Heat®, ThermoFresh®, and tea dispensers, allowing for easy cup-push service.



#### **PUSH-STYLE FAUCETS**

BUNN servers, new or old, can be outfitted with push-style faucets that emphasize clean contact. These faucets are easy to install and require little effort to dispense.



#### TAP-KINS™

Tap-Kins are biodegradable and recyclable sleeves that users can easily take from a dispenser, slide over any handle, and discard without any direct surface contact.

ANTI MICROBIOAL FILM	DI	ESCRIPTION					
Product #	Model	Count	Heig	Dimensions Height x Width (Inches)			
57460.0000	ANTI-MICROBIAL FILM	50 pack	9.0	12.0			
57460.1002	ANTI-MICROBIAL FILM	10 pack	1.0	1.0			
57460.1003	ANTI-MICROBIAL FILM	10 pack	4.0	4.0			
57460.1004	ANTI-MICROBIAL FILM	10 pack	2.25	5			
FAUCET ADAPTERS	Di	ESCRIPTION					
Product #	Model	Finish	Height :	Dimensions x Width x Depth (Inches)			
57483.0000	PLASTIC FAUCET PUSH HANDLE	BLACK	5.5	2.3 1.5			
57516.0000	PINCH TUBE FAUCET ADAPTER	STAINLESS					
FAUCET ADAPTERS	DI	ESCRIPTION					
Product #	Model		Finish				
57480.0000	SST ADAPTER		STAINLES	S			
57514.0000	SST ADAPTER WITH PEDAL HANDLE		STAINLES	S			
57509.0000	SST ADAPTER WITH WIRE FORM		STAINLES	S			
TAP-KINS™ ADAPTERS	D	ESCRIPTION					
Product #	Model	Finish	Height :	Dimensions x Width x Depth (Inches)			
57472.0000	TAP-KINS™ DISPENSER	BLACK	7.25	3.5 8.9			
57473.0000	TAP-KINS™ SLEEVES	BIODEGRADABLE					

## **VirtualTOUCH™**

A Touchless Beverage Selection & Dispensing Solution

#### VirtualTOUCH FOR SURE IMMERSION

Touchless coffee experience via smartphone.

Access to full beverage menu with intuitive step-by-step instructions to reduce shared contact points

Powered by BUNNlink®, a cloud-based solution (BUNNlink hardware and annual subscription required. Contact your BUNN sales rep for more information.)

#### VirtualTOUCH FOR CRESCENDO

The operator selects and dispenses a beverage by hovering a fingertip in front of a selection button without touching the machine.





VirtualTOUCH® ready







VirtualTOUCH® ready

	DESCRIPTION					ELECTRICAL						
Product #	Model	Height	Dimensions 8 Height x Width x Depth (Centimeters)		8oz cups/hr 296mL cups/hr	Volts	Amps	Watts	Hertz	Phase	Plug	Agency
44400.0106	SURE IMMERSION 220	100	40.9	50.3	63	100	13	1300	50/60	1	NO	
44400.0108	SURE IMMERSION 220	100	40.9	50.3	63	200	12	2400	50/60	1	NO	

	DESCRIP	CAPACITY	ELECTRICAL									
Product #	Model	Height	Dimension x Width x Centimeter	Depth	Shots/hr	Volts	Amps	Watts	Hertz	Phase	Plug	Agency
44300.0200	CRESCENDO	79.40	35.90	49.90	40	220-240	11.5-12.2	2500-2900	50hz	1	EURO	Œ
44300.0202	CRESCENDO	79.40	35.90	49.90	40	220-240	11.5-12.2	2500-2900	50hz	1	NO	(€
44300.0213	CRESCENDO	79.40	35.90	49.90	40	220-240	11.5-12.2	2500-2900	50hz	1	UK	(€
44300.0215	CRESCENDO	79.40	35.90	49.90	40	220-240	11.5-12.2	2500-2900	60hz	1	KOREA	S

Plumbing: 20-90 PSI. Machine supplied with garden hose fitting.



INFUSION SERIES

# PRECISE CONTROL BATCH BREWING



The exclusive Peak Extraction® Sprayhead provides improved uniformity of extraction and greater resistance to limescale buildup.

USB recipe programming.

Accommodates a variety of server types.



## SALES | SERVICE | SUPPORT OFFICES

#### **CORPORATE OFFICES**

5020 Ash Grove Dr Springfield, Illinois 62711 USA (800) 637-8606 or (+1) 217-529-6601

#### BUNN (SHANGHAI) TRADING CO CHINA OFFICE

Room A208 - 209 No. 1618, Yishan Road, Minhang District Shanghai, China 201103 +86 (21) 8036 1968 Fax: +86 (21) 6432 0210

## SALES | SERVICE | SUPPORT CONTACTS

#### Lina Chiodo SVP International Sales

Office: (+1) 416-233-1200 UK office: +44 (0) 121 745 8104 Mobile: (+1) 647-998-4809 Fax (+1) 217 585 7390 lina.chiodo@bunn.com

#### CheeWu Ho VP Sales & Marketing

Asia Pacific Mobile: (+65) 97327006 Fax: (+65) 63967708 cheewu.ho@bunn.com

#### Alan Xu Regional Sales Manager

Greater China Office: (+86) 21-80361968 Mobile: (+86) 13-701785632 Fax: (+86) 21-64320210 alan.xu@bunn.com

#### Yan Chen Regional Sales Manager

China & Asia Mobile: (+86) 13810244746 yan.chen@bunn.com

#### Josephine Cobero Regional Sales Manager

South East Asia & Oceania Mobile: (+63) 9988526260 josephine.cobero@bunn.com

#### Morifumi Murayama Regional Sales Manager

Japan Mobile: (+81) 8040050129 morifumi.murayama@bunn.com

#### Andy Chang Regional Technical Manager

South East Asia & Oceania Mobile: (+65) 96226234 andy.chang@bunn.com

#### Walter Sun Technical Manager

Asia Pacific
Office: (+86) 2180361968
Mobile: (+86) 13916606037
Fax: (+86) 21 64320210
walter.sun@bunn.com

#### Soohwan Kim Regional Technical Manager

Japan & Korea Mobile: (+81) 8095008138 soohwan.kim@bunn.com

#### Thomas Wang Quality Manager BAPO

China Office: (+86) 2180361968 Mobile: (+86) 13760473246 thomas.wang@bunn.com


## Eleanor Sun Asia Distribution Centre Director

Office: (+86) 2180361968 Mobile: (+86) 13917306041 eleanor.sun@bunn.com

#### Diana Ding Senior Project Manager

China Office: (+86) 2180361968 Mobile: (+86) 13918760345 diana.ding@bunn.com







## CORPORATE HEADQUARTERS

5020 Ash Grove Drive, Springfield, IL USA 62711 (+1) 217-529-6601 • 800-637-8606











www.bunn.com